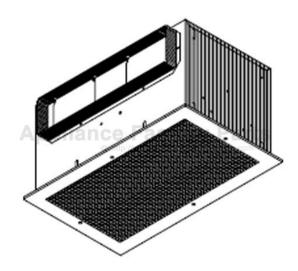


BROAN L700C Owner's Manual

Shop genuine replacement parts for BROAN L700C

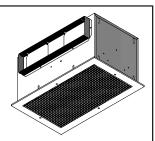


Find Your BROAN HVAC Parts - Select From 1309 Models

----- Manual continues below -----

ect SPECIFICATION SHEET

LOSONE SELECT® **CEILING MOUNT VENTILATORS** L400EX, L400C, L500EX, L500C, L700EX, L700C



Incredibly reliable. Unbelievably quiet. Offering the CFM choices you need at the lowest sound levels in the industry.

FEATURES

GRILLE:

- Conceals interior
- Low profile styling blends with any decor

BLOWER:

- Low RPM for quiet operation
- Resilient anti-vibration mounts
- Balanced, polymeric, centrifugal blower wheel for quiet, efficient performance
- Permanently lubricated, thermally protected motor
- Plug-in motor rated at ("EX" models 240 VAC), ("C" models 277 VAC)
- Designed for continuous operation

HOUSING:

- Rugged, 20 gauge galvanized steel
 4½" x 18½" duct connector
- 1/2" acoustic insulation inside
- May be installed in ceiling or wall (size permitting)
- 8-position mounting brackets for easy installation and greater adaptability to various mounting requirements
- Automatic backdraft damper located within duct connector
- Factory-shipped in horizontal discharge position easily converted to vertical discharge
- May be installed as an in-line ventilator with addition of accessory kit Model 982L (purchase separately)

ACCESSORIES (purchase all separately):

- Model 57V (Ivory) / 57W (White) 3 amp Electronic Variable Speed Control
- Model 59V (Ivory) / 59W (White) 60-Minute Time
- Model 61V (Ivory) / 61W (White) 15-Minute Time Control

ACCESSORIES (continued):

- Model 71V (Ivory) / 71W (White) 12-Hour Time Control
- 6-Amp, Electronic Variable Speed Controls Model 75V (240 VAC), Model 277V (277 VAC) Model 423 Transition (4½" x 18½" to 10" round)
- Model RD2 Radiation Damper

TYPICAL SPECIFICATION

Ventilator shall be Broan Model L400EX, (L400C), (L500EX), (L500C), (L700EX), (L700C).

Ventilator shall have galvanized steel housing insulated with at least 1/2" of acoustic insulation. Housing to have adjustable mounting brackets.

Automatic backdraft damper to be located within duct connector. Duct connector, blower assembly, and wiring plate shall be adjustable for either horizontal or vertical installation.

Blower unit shall be removable from housing and will have a polymeric, balanced centrifugal-type blower wheel. Motor to be permanently lubricated and mounted with resilient anti-vibration mounts. RPM not to exceed number listed for each model.

Air delivery shall be no less and sound levels no greater than listed for each model. All air and sound ratings shall be certified by AMCA. Units to be UL and cUL



Broan-NuTone LLC certifies that the models shown herein are licensed to bear the AMCA Seal. The ratings shown are based on tests and procedures performed in accordance with AMCA Publication 211 (and AMCA Publication 311 if sound is also certified) and comply with the requirements of the AMCA Certified Ratings Program"





Broan-NuTone LLC, 926 West State Street, Hartford, Wisconsin 53027 (1-800-637-1453) Broan-NuTone Canada, 1140 Tristar Drive, Mississauga, Ontario, L5T 1H9 (1-888-882-7626)

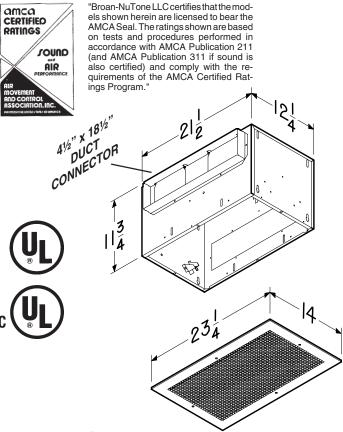
| REFERENCE | QTY. | REMARKS | Project | |
|-----------|------|---------|--------------|------|
| | | | Location | |
| | | | Architect | |
| | | | Engineer | |
| | | | Contractor | |
| | | | Submitted by | Date |

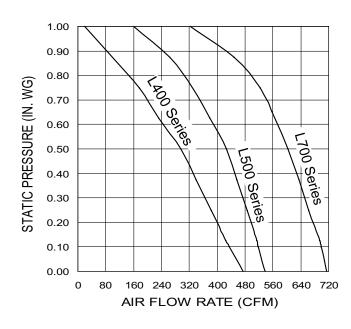
PERFORMANCE RATINGS - LOSONE SELECT® CEILING MOUNT VENTILATORS L400EX, L400C, L500EX, L500C, L700EX, L700C

AMCA LICENSED PERFORMANCE

| | | | | CFI | M/SON | ES - A | STATI | C PRE | SSURE | S (Ps- | inches | of H₂O |) | | |
|--------------|--------------------|------------------------|------------|------------|-------------|-------------|-------------|------------|-------------|-------------|-------------|------------|----------------|----------------|-------|
| MODEL NO. | NOMINAL VOLTAGE | | 0.0" Ps | .10" Ps | .125" Ps | .250" Ps | .375" Ps | .50" Ps | .625" Ps | .750" Ps | .875" Ps | 1.0" Ps | NOMINAL RPM | AMPS @60 Hz | WATTS |
| L400EX | 240 VAC | CFM Hor. SONES Hor. | 480 2.0 | 442 2.4 | 434 2.3 | 388 2.8 | 344 3.3 | 299 3.8 | 229 4.5 | 182 4.8 | 114 5.4 | 33 5.6 | 735 | .64 | 150 |
| | | CFM Ver. SONES Ver. | 467 2.3 | 428 2.6 | 416 2.6 | 378 3.0 | 335 3.5 | 291 4.0 | 237 5.1 | 170 5.5 | 85 5.7 | 8 5.9 | 755 | .64 | 150 |
| L400C | 277 VAC | CFM Hor. SONES Hor. | 480 2.0 | 442 2.4 | 434 2.3 | 388 2.8 | 344 3.3 | 299 3.8 | 229 4.5 | 182 4.8 | 114 5.4 | 33 5.6 | 735 | .43 | 118 |
| | | CFM Ver. SONES Ver. | 467 2.3 | 428 2.6 | 416 2.6 | 378 3.0 | 335 3.5 | 291 4.0 | 237 5.1 | 170 5.5 | 85 5.7 | 8 5.9 | 755 | .43 | 118 |
| L500EX | 240 VAC | CFM Hor. SONES Hor. | 538 3.0 | 520 3.1 | 514 3.3 | 491 3.6 | 463 4.0 | 434 4.4 | 389 5.0 | 339 5.7 | 282 6.2 | 186 6.7 | 810 | 1.1 | 235 |
| | | CFM Ver. SONES Ver. | 539 2.9 | 517 3.1 | 512 3.2 | 481 3.4 | 451 3.8 | 418 4.2 | 367 4.8 | 319 5.9 | 247 6.3 | 137 6.4 | 865 | 1.1 | 235 |
| L500C | 277 VAC | CFM Hor. SONES Hor. | 538 3.0 | 520 3.1 | 514 3.3 | 491 3.6 | 463 4.0 | 434 4.4 | 389 5.0 | 339 5.7 | 282 6.2 | 186 6.7 | 810 | 0.8 | 220 |
| | | CFM Ver. SONES Ver. | 539 2.9 | 517 3.1 | 512 3.2 | 481 3.4 | 451 3.8 | 418 4.2 | 367 4.8 | 319 5.9 | 247 6.3 | 137 6.4 | 865 | 0.8 | 220 |
| L700EX | 240 VAC | CFM Hor. SONES Hor. | 722 4.5 | 704 4.6 | 701 4.7 | 667 4.8 | 640 5.0 | 607 5.2 | 571 5.6 | 534 6.2 | 453 7.1 | 333 7.2 | 960 | 1.1 | 243 |
| | | CFM Ver. SONES Ver. | 708 5.2 | 691 5.0 | 687 5.0 | 658 5.7 | 628 5.8 | 597 6.1 | 560 6.4 | 515 7.4 | 444 7.1 | 312 7.6 | 985 | 1.1 | 243 |
| L700C | 277 VAC | CFM Hor. SONES Hor. | 722 4.5 | 704 4.6 | 701 4.7 | 667 4.8 | 640 5.0 | 607 5.2 | 571 5.6 | 534 6.2 | 453 7.1 | 333 7.2 | 960 | 1.2 | 299 |
| | | CFM Ver. SONES Ver. | 708 5.2 | 691 5.0 | 687 5.0 | 658 5.7 | 628 5.8 | 597 6.1 | 560 6.4 | 515 7.4 | 444 7.1 | 312 7.6 | 985 | 1.2 | 299 |

Performance ratings include the effects of inlet grille and backdraft damper in the airstream. Speed (RPM) shown is nominal. Performance is based on actual speed of test. The sound ratings shown are loudness values in fan sones at 5' (1.5m) in a hemispherical free field calculated per AMCA Std. 301. Values shown are for Installation Type B: Free inlet fan sone levels. Performance shown is for Installation Type B: Free inlet, Ducted outlet.





WEIGHT -

| MODEL NO. | SHIPPING WT. | | | | |
|--------------------------------|--------------|--|--|--|--|
| L400EX, L400C L500EX, L500C | 33.8 lbs. | | | | |
| L700EX, L700C | 33.9 lbs. | | | | |

BROAN

Broan-NuTone LLC, 926 West State Street, Hartford, Wisconsin 53027 (1-800-637-1453) Broan-NuTone Canada, 1140 Tristar Drive, Mississauga, Ontario, L5T 1H9 (1-888-882-7626)